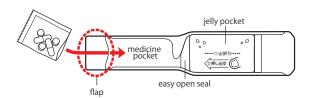
Slippery jelly for taking medicine



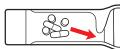




1) Put medicine, supplements, etc. into the medicine pocket.

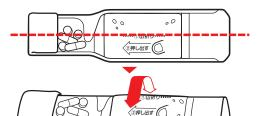


② Medicine should be close to easy open seal.

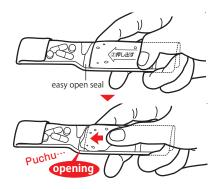




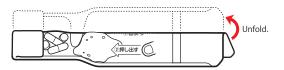
4 Fold in half lengthwise.



⑤ While folded, apply force to jelly pocket.



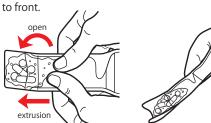
6 After easy open seal is opened, unfold.



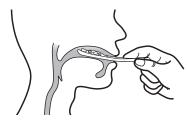
7 While pinching flap, mix jelly and medicine.



8 Push jelly coated medicine
9 Fold into spoon like shape.



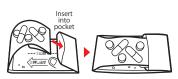
10 Insert "spoon" into mouth above tongue. Close lips and pull. Jelly coated medicine will be transferred to mouth. Swallow.



How to Fold (for easy carrying)

- ① After adding medicine, fold left and right sides.
- Fold toward the inside Fold toward the inside (SMPRA ()

- ② Fold along center crease. ③ Insert flap into the open pocket on the right.



- 4 It is now compact and easy to carry. Take medicine whenever
 - needed, wherever you are.
- *Effectiveness will vary based on individual. Consult your doctor if you suffer from a swallowing disorder.
- *Images are for illustrative purposes only. Actual product may vary.

About 25~30mm



MORIMOTO-PHARMA CO., LTD. 5-8-28 MILEJIIIIa, NISIII-youogawa na, 038.... 5-2-2. http://www.morimoto-iyaku.jp/english-top E-mail customer@m-ph.co.jp 5-8-28 Mitejima, Nishi-yodogawa-ku, Osaka 555-0012, JAPAN Tel.+81-6-6476-5473 Fax.+81-6-6476-5573